

DYNAMIS LITHIUM-LINE

LI-140 /S (ER 17505, Size A) Lithium Thionyl Chloride Cell

Electrical characteristics

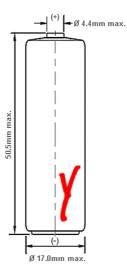
(Typical values for cells stored for one year or less at +25°C max.)

Nominal voltage	3.6 V
Nominal capacity at 3 mA with 2.0 V cut off voltage (20 °C). The capacity restored by the cell varies according to current drain, temperature and cut-off voltage).	3 ⁻ 400 mAh
Max. recommended continuous current	120 mA
Pulse capability	200 mA
Typically up to 200 mA / 0.1 second pulses, drained every 2 min. (25°C) from undischarged cells with 10 μA base current, yield voltage readings above 3.0 V.	
(The readings may vary according to the pulse characteristics, temperature and the cell's previous history. Fitting cell with a capacitor is recommended in severe conditions applications.)	
Storage temperature (recommended for max. 60% rel. humidity, according other demands contact DYNAMIS)	30°C max.
Operating temperature range (Operation at temperature different from ambient may lead to reduced capacity and lower voltage plateau readings.)	-55°C ~ +85°C

Physical characteristics

Height	50.5 mm
Diameter Ø	17.0 mm
Weight ca.	24 g

Drawing:







Key features

- n High and stable operating voltage
- High minimum voltage during pulse application
- Low self discharge rate (less than 1 % after 1 year of storage at
- +25°C)
- n Stainless steel container
- n Hermetic glass-to-metal sealing
- n Non-flammable electrolyte
- n UL-certified

Warning

- n Fire, explosion and severe burn hazard.
- Do not recharge, crush, short circuit ,disassemble, heat over 100°C or incinerate.
- n Do not expose cell or contents to water

Main applications

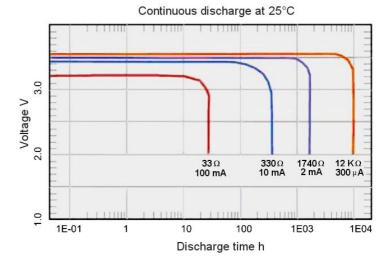
Utility metering Alarms and security devices Memory back-up Tracking systems Automotive electronics Professional electronics etc.

Terminal variations

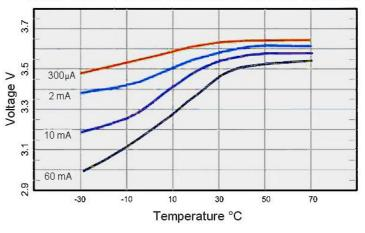
Standard /S Solder tabs /T Axial pins /P

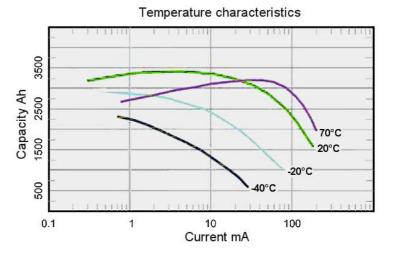
For other terminals please contact DYNAMIS.

Compliance with Safety Standards IEC 60086-4 EN 50020



Voltage levels at various temperatures and drain conditions





All information (subject to change without notice) contained in this document is for reference only and should not be used as a basis for product guaranty or warranty. For applications other than those described here, please consult your nearest DYNAMIS Sales or Marketing Office or Distributors.